



Glass Passivated Bridge Rectifiers

FEATURES

- Glass passivated junction
- Ideal for printed circuit board
- Typical IR less than 0.1µA
- High surge current capability
- ESD capability PASS AEC-Q101 level H3B
- ESD capability PASS IEC6100-4-2 level 4
- UL Recognized File # E-326243
- Compliant to RoHS Directive 2011/65/EU and in accordance to WEEE 2002/96/EC
- Halogen-free according to IEC 61249-2-21 definition





TS-6P



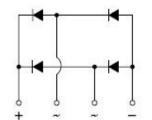
MECHANICAL DATA

Case: TS-6P

Molding compound, UL flammability classification rating 94V-0 Base P/N with suffix "G" on packing code - halogen-free Terminal: Matte tin plated leads, solderable per JESD22-B102

Meet JESD 201 class 1A whisker test Polarity: Polarity as marked on the body Mounting torque: 8.17 in-lbs maximum

Weight: 7.15 g (approximately)



MAXIMUM RATINGS AND ELECTRICAL CHARACTERISTICS (T _A =25°C unless otherwise noted)						
PARAMETER	SYMBOL	TS50P05G	TS50P06G	TS50P07G	UNIT	
Maximum repetitive peak reverse voltage	V_{RRM}	600	800	1000	V	
Maximum RMS voltage	V_{RMS}	420	560	700	V	
Maximum DC blocking voltage	V _{DC}	600	800	1000	V	
Maximum average forward rectified current	I _{F(AV)}	50		Α		
Peak forward surge current, 8.3 ms single half sine-wave superimposed on rated load	I _{FSM}	400		А		
Rating for fusing (t<8.3ms)	l ² t	664			A ² s	
Maximum instantaneous forward voltage (Note 1) @ 25 A	V _F		1.1		V	
	I _R	10 500		μΑ		
Typical thermal resistance (Note 2)	$R_{ heta JC}$		3.7		°C/W	
Operating junction temperature range	TJ		- 55 to +150		οС	
Storage temperature range	T _{STG}	- 55 to +150			°С	
Note 1: Dules test with DW=200us, 19/, duty evols	I STG		- 55 to +150		<u> </u>	

Note 1: Pulse test with PW=300µs, 1% duty cycle

Note 2: Mount on Heatsink size of 4" x 6" x 0.25" Al-Plate



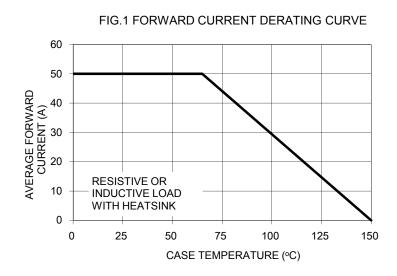
ORDERING INFORMATION					
PART NO.	PACKING CODE	GREEN COMPOUND PACKAGE		PACKING	
		CODE			
TS50P0xG (Note 1)	C2		TS-6P	15 / TUBE	
	X0	Suffix "G"	TS-6P	Forming	
	D2		TS-6P	15 / TUBE (Auto)	

Note 1: "x" defines voltage from 600V (TS50P05G) to 1000V (TS50P07G)

EXAMPLE					
PREFERRED P/N PART NO. PACK		PACKING CODE	GREEN COMPOUND CODE	DESCRIPTION	
TS50P07G C2	TS50P07G	C2			
TS50P07G C2G	TS50P07G	C2	G	Green compound	

RATINGS AND CHARACTERISTICS CURVES

(TA=25°C unless otherwise noted)



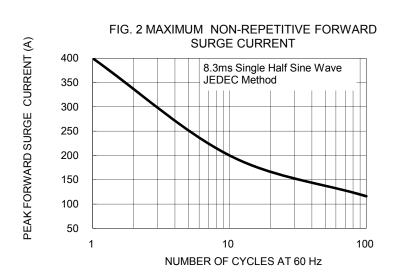
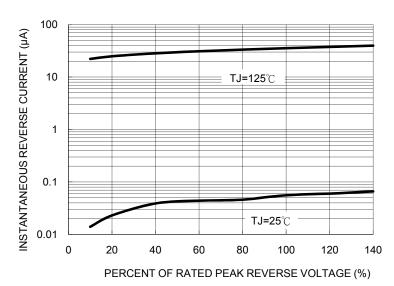
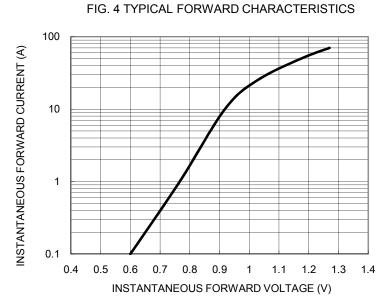


FIG. 3 TYPICAL REVERSE CHARACTERISTICS

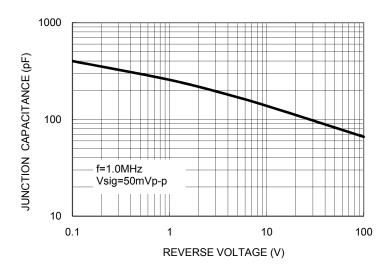




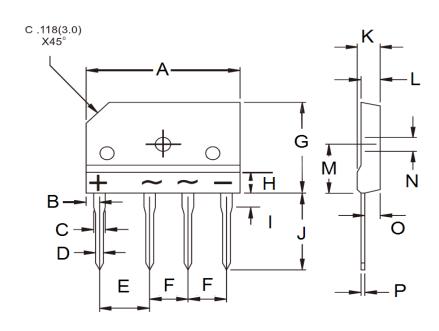
Document Number: DS_D1312012 Version: C13



FIG. 5 TYPICAL JUNCTION CAPACITANCE



PACKAGE OUTLINE DIMENSIONS



DIM.	Unit	(mm)	Unit (inch)		
	Min	Max	Min	Max	
Α	29.70	30.30	1.169	1.193	
В	2.30	2.70	0.091	0.106	
С	2.00	2.40	0.079	0.094	
D	0.90	1.10	0.035	0.043	
E	9.80	10.20	0.386	0.402	
F	7.30	7.70	0.287	0.303	
G	19.70	20.30	0.776	0.799	
Н	-	4.80	1	0.189	
I	3.80	4.20	0.150	0.165	
J	17.00	18.00	0.669	0.709	
K	4.40	4.80	0.173	0.189	
L	3.40	3.80	0.134	0.150	
М	10.80	11.20	0.425	0.441	
N	3.10	3.40	0.122	0.134	
0	2.50	2.90	0.098	0.114	
Р	0.60	0.70	0.024	0.028	

MARKING DIAGRAM



P/N = Specific Device Code G = Green Compound

YWW = Date Code

F = Factory Code





Notice

Specifications of the products displayed herein are subject to change without notice. TSC or anyone on its behalf, assumes no responsibility or liability for any errors inaccuracies.

Information contained herein is intended to provide a product description only. No license, express or implied,to any intellectual property rights is granted by this document. Except as provided in TSC's terms and conditions of sale for such products, TSC assumes no liability whatsoever, and disclaims any express or implied warranty, relating to sale and/or use of TSC products including liability or warranties relating to fitness for a particular purpose, merchantability, or infringement of any patent, copyright, or other intellectual property right.

The products shown herein are not designed for use in medical, life-saving, or life-sustaining applications. Customers using or seling these products for use in such applications do so at their own risk and agree to fully indemnify TSC for any damages resulting from such improper use or sale.

Document Number: DS_D1312012 Version: C13