Workplace-system luminaire WLA 3000/850/T

113472000-00691461



fitted with

work equipment connected load power consumption luminous flux luminous efficacy light colour color rendering index (CRI) glare-free system of protection class of protection technology usage luminaire body lamp cover weight (net) mains supply

design fastening dimension special features

Waldmann W

ENGINEER OF LIGHT.

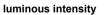
I FD Energy efficiency category A+ electronic ballast 220-240V; 50/60Hz approx. 35 W approx. 3000 lm approx. 86 lm/W neutral white, approx. 5000 K > 80 structured screen IP 20 T switchable rocker switch aluminium/plastic, anodised, aluminium coloured anodised structured screen approx. 3.2 kg connection box, built-in plug GST 18i3F REV mounted version screw down lash A=899 mm through-wired

CE



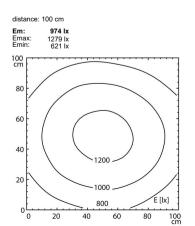
GST 18i3F REV

illuminance

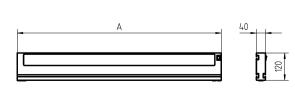


105

90



C0-C180 C90-C270 75 60 200 45 00 cd/klm



Errors and technical changes excepted. Images can vary from original. Photometric and electrical data may vary due to component tolerances.