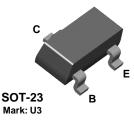
BSS64



BSS64



NPN General Purpose Amplifier

This device is designed for general purpose high voltage amplifiers and gas discharge display driving. Sourced from Process 16.

Absolute Maximum Ratings* TA = 25°C unless otherwise noted

Symbol	Parameter	Value	Units
V _{CEO}	Collector-Emitter Voltage	80	V
V _{CBO}	Collector-Base Voltage	120	V
V _{EBO}	Emitter-Base Voltage	5.0	V
I _C	Collector Current - Continuous	200	mA
T _J , T _{stg}	Operating and Storage Junction Temperature Range	-55 to +150	°C

*These ratings are limiting values above which the serviceability of any semiconductor device may be impaired.

NOTES:

1) These ratings are based on a maximum junction temperature of 150 degrees C.
 2) These are steady state limits. The factory should be consulted on applications involving pulsed or low duty cycle operations.

Thermal Characteristics TA = 25°C unless otherwise noted

Symbol	Characteristic	Мах	Units
		*BSS64	
PD	Total Device Dissipation	350	mW
	Derate above 25°C	2.8	mW/°C
$R_{ ext{ heta}JA}$	Thermal Resistance, Junction to Ambient	357	°C/W

*Device mounted on FR-4 PCB 40 mm X 40 mm X 1.5 mm.

©1997 Fairchild Semiconductor Corporation

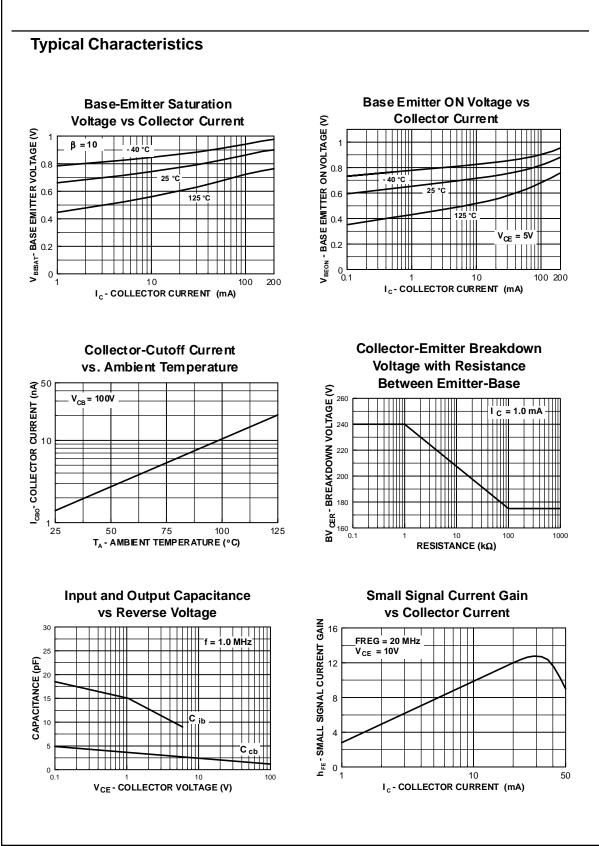
NPN General Purpose Amplifier (continued)

Symbol	Parameter	Test Conditions	Min	Max	Units
OFF CHA	RACTERISTICS				
V _{(BR)CEO}	Collector-Emitter Breakdown Voltage	$I_{\rm C} = 4.0 \text{ mA}, I_{\rm B} = 0$	80		V
V _{(BR)CBO}	Collector-Base Breakdown Voltage	$I_{\rm C} = 100 \ \mu {\rm A}, \ I_{\rm E} = 0$	120		V
V _{(BR)EBO}	Emitter-Base Breakdown Voltage	$I_{\rm E} = 100 \mu {\rm A}, I_{\rm C} = 0$	5.0		V
Сво	Collector-Cutoff Current	$V_{CB} = 90 \text{ V}, \text{ I}_{E} = 0$		0.1	μA
1		$V_{CB} = 90 \text{ V}, \text{ I}_{E} = 0, \text{ T}_{A} = 150^{\circ}\text{C}$ $V_{EB} = 5.0 \text{ V}, \text{ I}_{C} = 0$		50	μA
EBO	Emitter-Cutoff Current	$v_{EB} = 5.0 v, I_C = 0$		200	nA
ON CHAR	ACTERISTICS				
h _{FE}	DC Current Gain	I_{C} = 10 mA, V_{CE} = 1.0 V	20		
V _{CE(sat)}	Collector-Emitter Saturation Voltage	$I_{C} = 4.0 \text{ mA}, I_{B} = 400 \mu\text{A}$		0.15	V
	Base-Emitter Saturation Voltage	$I_{\rm C} = 50 \text{ mA}, I_{\rm B} = 15 \text{ mA}$ $I_{\rm C} = 4.0 \text{ mA}, I_{\rm B} = 400 \mu \text{A}$		0.2	V
V _{BE(sat)}	Dase Emilier Galdrailon Voltage	ις – 4.0 ma, iβ = 400 μA		1.2	v
	GNAL CHARACTERISTICS				
	Current Gain - Bandwidth Product	I _C = 4.0 mA, V _{CE} = 10,	60		MHz
F		$1_{\rm C} - 4.0$ $1_{\rm L}$, $v_{\rm CE} = 10$,	00		
f _T		f = 35 MHz			
C _{ob} Spice NPN (Is=2 Ikr=0 Rc=	Output Capacitance Model 2.511f Xti=3 Eg=1.11 Vaf=100 Bf=242.6 =1 Cjc=4.883p Mjc=.3047 Vjc=.75 Fc= =8 Rb=10)	V _{CB} = 10 V, f = 1.0 MHz 5 Ne=1.249 Ise=2.511f Ikf=.3458 2			
Cob Spice NPN (Is=2 Ikr=0 Rc= Vtf=5 Xtf	Model 2.511f Xti=3 Eg=1.11 Vaf=100 Bf=242.6 =1 Cjc=4.883p Mjc=.3047 Vjc=.75 Fc= =8 Rb=10)	V _{CB} = 10 V, f = 1.0 MHz 5 Ne=1.249 Ise=2.511f Ikf=.3458 2		=3.197 Nc=	=2 lsc=0
Cob Spice NPN (Is=2 Ikr=0 Rc= Vtf=5 Xtf	Model 2.511f Xti=3 Eg=1.11 Vaf=100 Bf=242.6 21 Cjc=4.883p Mjc=.3047 Vjc=.75 Fc= =8 Rb=10) Al Characteristics Typical Pulsed Current Gain	V _{CB} = 10 V, f = 1.0 MHz 5 Ne=1.249 Ise=2.511f Ikf=.3458 2 5 Cje=18.79p Mje=.3416 Vje=.75 Collector-E	5 Tr=1.202	=3.197 Nc= n Tf=560p	-2 lsc=0 ltf=50m
Cob Spice NPN (Is=2 Ikr=0 Rc= Vtf=5 Xtf	Model 2.511f Xti=3 Eg=1.11 Vaf=100 Bf=242.6 =1 Cjc=4.883p Mjc=.3047 Vjc=.75 Fc= =8 Rb=10)	V _{CB} = 10 V, f = 1.0 MHz 5 Ne=1.249 Ise=2.511f Ikf=.3458 2 5 Cje=18.79p Mje=.3416 Vje=.75 Collector-E	5 Tr=1.202	=3.197 Nc= n Tf=560p	-2 lsc=0 ltf=50m
Cob Spice NPN (Is=2 Ikr=0 Rc= Vtf=5 Xtf	Model 2.511f Xti=3 Eg=1.11 Vaf=100 Bf=242.6 21 Cjc=4.883p Mjc=.3047 Vjc=.75 Fc= =8 Rb=10) Al Characteristics Typical Pulsed Current Gain	V _{CB} = 10 V, f = 1.0 MHz 5 Ne=1.249 Ise=2.511f Ikf=.3458 2 5 Cje=18.79p Mje=.3416 Vje=.75 Collector-E	5 Tr=1.202	=3.197 Nc= n Tf=560p	-2 lsc=0 ltf=50m
С _{оb} Spice NPN (Is=2 Ikr=0 Rc= Vtf=5 Xtf Туріса Nypica Nypica Nypica	Model 2.511f Xti=3 Eg=1.11 Vaf=100 Bf=242.6 2.511f Xti=3 Eg=1.11 Vaf=100 Line(Hout Hout Hout Hout Hout Hout Hout Hout	Collector-E	Emitter Sa Collector	aturation	-2 lsc=0 ltf=50m

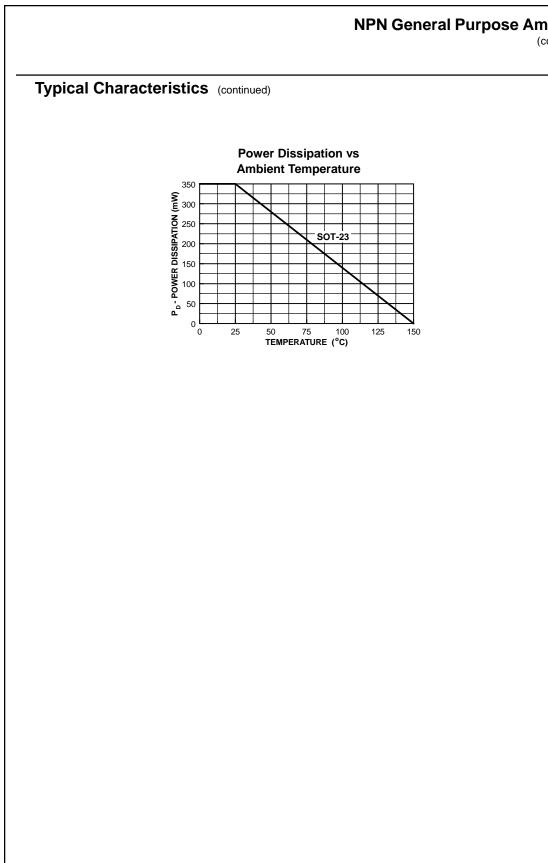
BSS64

BSS64

NPN General Purpose Amplifier (continued)



NPN General Purpose Amplifier (continued)



BSS64

TRADEMARKS

The following are registered and unregistered trademarks Fairchild Semiconductor owns or is authorized to use and is not intended to be an exhaustive list of all such trademarks.

ACEx™ Bottomless™ CoolFET™ CROSSVOLT™ DOME™ E²CMOS[™] EnSigna™ FACT™ FACT Quiet Series[™] FAST[®]

FASTr™ GlobalOptoisolator™ GTO™ HiSeC™ **ISOPLANAR™** MICROWIRE™ OPTOLOGIC™ **OPTOPLANAR™** PACMAN™ POP™

PowerTrench[®] QFET™ QS™ QT Optoelectronics[™] Quiet Series[™] SILENT SWITCHER® SMART START™ SuperSOT[™]-3 SuperSOT[™]-6 SuperSOT[™]-8

SyncFET™ TinyLogic™ UHC™ VCX™

DISCLAIMER

FAIRCHILD SEMICONDUCTOR RESERVES THE RIGHT TO MAKE CHANGES WITHOUT FURTHER NOTICE TO ANY PRODUCTS HEREIN TO IMPROVE RELIABILITY, FUNCTION OR DESIGN. FAIRCHILD DOES NOT ASSUME ANY LIABILITY ARISING OUT OF THE APPLICATION OR USE OF ANY PRODUCT OR CIRCUIT DESCRIBED HEREIN; NEITHER DOES IT CONVEY ANY LICENSE UNDER ITS PATENT RIGHTS, NOR THE RIGHTS OF OTHERS.

LIFE SUPPORT POLICY

FAIRCHILD'S PRODUCTS ARE NOT AUTHORIZED FOR USE AS CRITICAL COMPONENTS IN LIFE SUPPORT DEVICES OR SYSTEMS WITHOUT THE EXPRESS WRITTEN APPROVAL OF FAIRCHILD SEMICONDUCTOR CORPORATION. As used herein:

1. Life support devices or systems are devices or systems which, (a) are intended for surgical implant into the body, or (b) support or sustain life, or (c) whose failure to perform when properly used in accordance with instructions for use provided in the labeling, can be reasonably expected to result in significant injury to the user.

2. A critical component is any component of a life support device or system whose failure to perform can be reasonably expected to cause the failure of the life support device or system, or to affect its safety or effectiveness.

PRODUCT STATUS DEFINITIONS

Definition of Terms

Datasheet Identification	Product Status	Definition
Advance Information	Formative or In Design	This datasheet contains the design specifications for product development. Specifications may change in any manner without notice.
Preliminary	First Production	This datasheet contains preliminary data, and supplementary data will be published at a later date. Fairchild Semiconductor reserves the right to make changes at any time without notice in order to improve design.
No Identification Needed	Full Production	This datasheet contains final specifications. Fairchild Semiconductor reserves the right to make changes at any time without notice in order to improve design.
Obsolete	Not In Production	This datasheet contains specifications on a product that has been discontinued by Fairchild semiconductor. The datasheet is printed for reference information only.
	1	Rev G