Workplace-system luminaire WLA 1100/850

113470000-00704965



fitted with

work equipment connected load power consumption . Iuminous flux luminous efficacy light colour color rendering index (CRI) glare-free system of protection class of protection technology usage luminaire body lamp cover weight (net) mains supply

design fastening special features

Waldmann W

ENGINEER OF LIGHT.

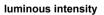
I FD Energy efficiency category A+ electronic ballast 220-240V; 50/60Hz approx. 15 W approx. 1100 lm approx. 73 lm/W neutral white, approx. 5000 K > 80 structured screen IP 20 Т switchable rocker switch aluminium/plastic, anodised, aluminium coloured anodised structured screen approx. 1.6 kg built-in plug GST 18i3F REV mounted version lamp bracket (accessory) mounting left

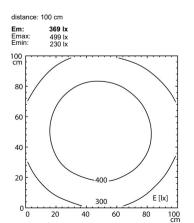
CE

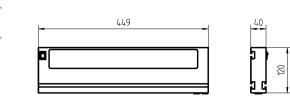


GST 18i3F REV

illuminance







Errors and technical changes excepted. Images can vary from original. Photometric and electrical data may vary due to component tolerances.