EVERLIGHT

DATASHEET

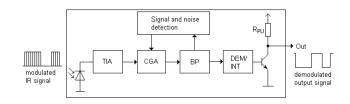
Infrared Receiver Control Receiver Module IRM-36xxM3 Series



Pin Configuration

- 1. OUT 2. GND
- 3. V_{CC}

Block Diagram



Features

- · High protection ability against EMI
- · Circular lens for improved reception characteristics
- Available for various carrier frequencies
- Min burst length: 8 cycles
- Min gap length: 12 cycles
- · Low operating voltage and low power consumption
- High immunity against ambient light
- High immunity against TFT and PDP backlight
- Long reception range
- High sensitivity
- Pb free and RoHS compliant

Description

The IRM-36xxM3 devices are DIP type infrared receivers which have been developed and designed by using the latest IC technology.

The PIN diode and preamplifier are assembled onto a lead frame and molded into a black epoxy package which operates as an IR filter. The demodulated output signal can directly be decoded by a microprocessor..

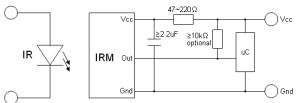
Applications

- AV equipment such as TV, VCR, DVD, CD, MD, etc.
- CATV set top boxes
- Multi-media Equipment
- Other devices using IR remote control

R 1 Copyright © 2010, Everlight All Rights Reserved. Release Date : May 21, 2013. Issue No: DMO-0000178 Rev.5



Application Circuit



The RC Filter must be connected as close as possible to Vcc and GND pins.

Parts Table

Model No.	Carrier Frequency
IRM-3636M3	36 kHz
IRM-3638M3	38 kHz
IRM-3640M3	40 kHz
IRM-3656M3	56 kHz
n Ratings (Ta=25)	TET.

Absolute Maximum Ratings (Ta=25)

Parameter	Symbol	Rating	Unit
Supply Voltage	Vcc	6	V
Operating Temperature	Topr	-20 ~ +85	
Storage Temperature	Tstg	-40 ~ +85	
Soldering Temperature *1	Tsol	260	

^{*1} 4mm from mold body for less than 10 seconds

Electro-Optical Characteristics (Ta=25 , Vcc=3V)

Parameter	Symbol	Min.	Тур.	Max.	Unit	Condition
Current consumption	lcc		0.4	0.6	mA	No input signal
Supply voltage	V _{CC}	2.7	-	5.5	V	
Peak wavelength	λ_p		940		nm	
	L ₀	14			— mx	
Reception range	L ₄₅	6			- 111X	See chapter
Half angle(horizontal)	φ _h		±35		deg	,Test method'
Half angle(vertical)	φν		±35		deg	_
High level pulse width	Т _н	450		750	μs	Test signal according to figure 1
Low level pulse width	TL	450		750	μs	
High level output voltage	V_{OH}	Vcc-0.4			V	
Low level output voltage	V _{OL}		0.2	0.5	V	I _{SINK} 2mA
Internal pull up resistor	R _{PU}	34	40	46	kΩ	

R ____ Copyright © 2010, Everlight All Rights Reserved. Release Date : May 21, 2013. Issue No: DMO-0000178 Rev.5 WWW.everlight.com

EVERLIGHT

Test method

The specified electro-optical characteristics are valid under the following conditions.

1. Measurement environment

A place without extreme light reflections.

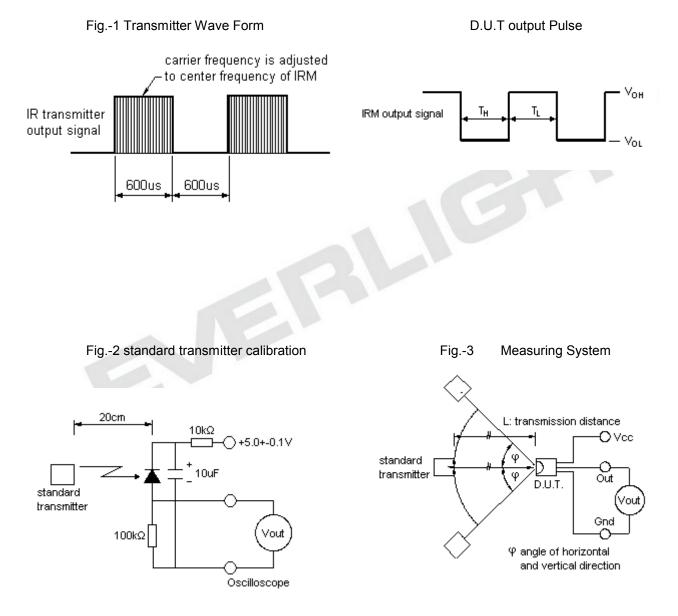
2. External light

The environment contains an ordinary, white fluorescent lamp without high frequency modulation. The color temperature is 2856K and the illumination at the IR receiver is less than 10 Lux (Ev 10Lux).

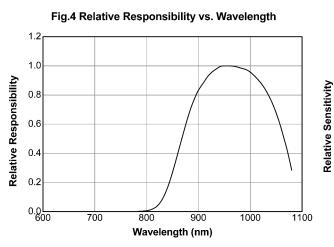
3. Standard transmitter

The test transmitter is calibrated by using the circuit shown in figure 2. The radiation intensity of the transmitter is adjusted until **Vo=400mVp-p.** Both, the test transmitter and the photo diode, have a peak wavelength of 940nm. The photo diode for calibration is PD438B (λp =940nm, Vr=5V).

4. The measurement system is shown in Fig.-3









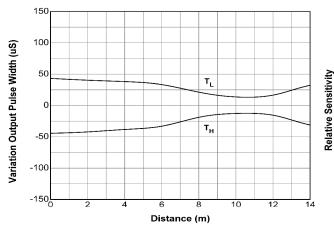
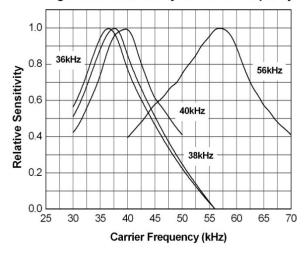
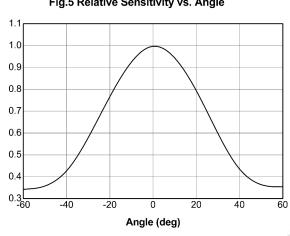


Fig.8 Relative Sensitivity vs. Carrier Frequency





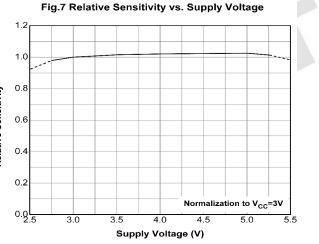
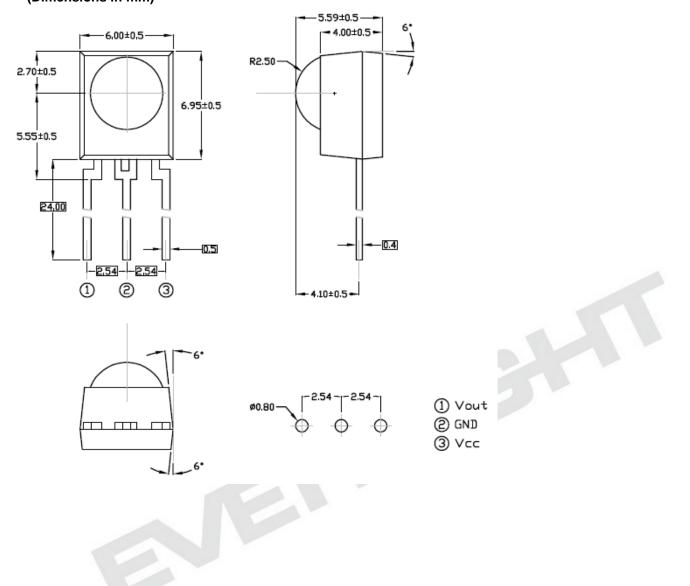


Fig.5 Relative Sensitivity vs. Angle

EVERLIGHT

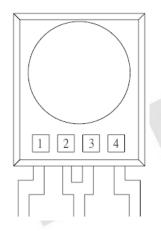
Package Dimension (Dimensions in mm)



Code information

Drotocol	Quitable	Drotocol	Quitable
Protocol	Suitable	Protocol	Suitable
JVC	Yes	R-step	Yes
Matsushita	Yes	Sharp	Yes
Mitsubishi	No	Sony 12 Bit	Yes
NEC	Yes	Sony 15 Bit	No
RC5	Yes	Sony 20Bit	No
RC6	Yes	Toshiba	Yes
RCMM	No	Zenith	Yes
RCA	No	XMP	Yes
Panasonic	Yes	Continuous Code	No
RCS-80	No		

Device Marking



Notes

- 1 denotes Year code
- 2 denotes Month code
- 3 denotes Device number
- 4 denotes Carrier frequency

R ____ Copyright © 2010, Everlight All Rights Reserved. Release Date : May 21, 2013. Issue No: DMO-0000178 Rev.5 WWW.everlight.com



Packing Quantity

1500 pcs / Box 10 Boxes / Carton

Application Restrictions

- 1. Above specification may be changed without notice. EVERLIGHT will reserve authority on material change for above specification.
- 2. When using this product, please observe the absolute maximum ratings and the instructions for use outlined in these specification sheets. EVERLIGHT assumes no responsibility for any damage resulting from use of the product which does not comply with the absolute maximum ratings and the instructions included in these specification sheets.
- 3. These specification sheets include materials protected under copyright of EVERLIGHT. Reproduction in any form is prohibited without the specific consent of EVERLIGHT.