# Technical Data Sheet 5mm POWER LED 30

#### Features

- . High Flux Output.
- . Low Profile.
- . Low Thermal Resistance.
- . Low Power Consumption.
- .The product itself will remain within RoHS compliant version.
- . ESD-withstand voltage: up to 4KV.





### Descriptions

This revolutionary package design allows the light designer to reduce the number of LEDs required and provide a more uniform and unique illuminated appearance than with other LED solutions. This is possible through the efficient optical package design and high-current capabilities.

The low profile package can be easily coupled with reflectors or lenses to efficiently distribute light and provide the desired light appearance.

### Applications

- . Automotive Exterior Lighting
- . Electronic Signs and Signals
- . Channel Letter
- . Special Lighting application

### **Device Selection Guide**

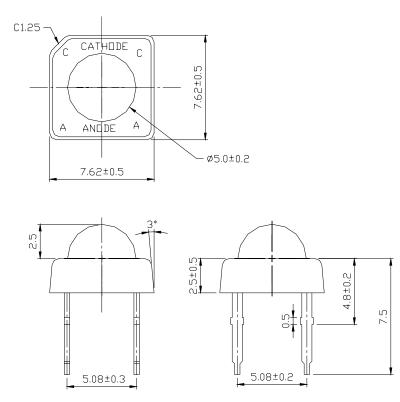
D. D	C		
PART NO.	Material	<b>Emitted</b> Color	Lens Color
34-01/B4C-AKNB	InGaN	Blue	Water Clear

http://www.everlight.com Established date: 04-29-2007

# Technical Data Sheet 5mm POWER LED 30

## 34-01/B4C-AKNB

### **Package Dimensions**



Notes: 1.All dimensions are in millimeters

2. An epoxy meniscus may extend about 1.5 mm(0.059") down the leads

3. Tolerances unless dimensions  $\pm 0.25$  mm

### Absolute Maximum Ratings (Ta=25°C)

Parameter	Symbol	Rating	Units
Continuous Forward Current	$I_{\rm F}$	30	mA
Peak Forward Current(Duty 1/10 @ 1KHZ)	I <sub>FP</sub>	100	mA
Reverse Voltage	V <sub>R</sub>	5	V
Operating Temperature	T <sub>opr</sub>	-40 ~ +85	°C
Storage Temperature	T <sub>stg</sub>	-40 ~ +100	°C
Soldering Temperature(T=5 sec)	T <sub>sol</sub>	$260 \pm 5$	°C
Power Dissipation	P <sub>d</sub>	100	mW
Zener Reverse Current	Iz	100	mA
Electrostatic Discharge	ESD	4K	V

Everlight Electronics Co., Ltd. Device number: DLE-303-017 http://www.everlight.com Established date: 04-29-2007 Rev. 1 Page: 2 of 7 Established by: Jim Lin **€√ERLIGH**T

# Technical Data Sheet 5mm POWER LED 30

## 34-01/B4C-AKNB

Parameter	Symbol	Min.	Тур.	Max.	Condition	Unit
<b>Total Flux</b>	Φv	1125	1800	2850	IF=30mA	mlm
Viewing Angle	2 <del>0</del> 1/2		70		IF=30mA	deg
Peak Wavelength	λp		468		IF=30mA	Nm
Dominant Wavelength	λd	464	470	476	IF=30mA	Nm
Spectrum Radiation Bandwidth	$ riangle \lambda$		35		IF=30mA	nm
Forward Voltage	VF	3.0	3.5	4.0	IF=30mA	V
<b>Reverse Current</b>	IR			10	Vr=5V	uA
Zener Reverse Voltage	Vz	5.2			Iz=5mA	V

### Electro-Optical Characteristics (Ta=25°C)

#### Rank

34-01/B4C-AKNB



(3)

	(1) VF(V)		(2) $\lambda d$		$(3)\Phi v(mlm)$			
Bin.	Min.	Max.	Bin.	Min.	Max.	Bin.	Min.	Max.
1	3.00	3.20	3	464	468	K	1125	1425
2	3.20	3.40	4	468	472	L	1425	1800
3	3.40	3.60	5	472	476	М	1800	2250
4	3.60	3.80				Ν	2250	2850
5	3.80	4.00						

\*Measurement Uncertainty of Forward Voltage :  $\pm 0.1V$ 

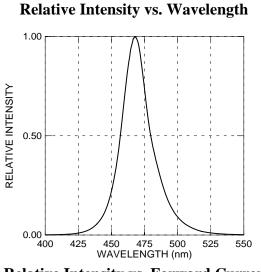
\*Measurement Uncertainty of Luminous Intensity: ±15%

\*Measurement Uncertainty of Dominant Wavelength ±1.0nm

http://www.everlight.com Established date: 04-29-2007

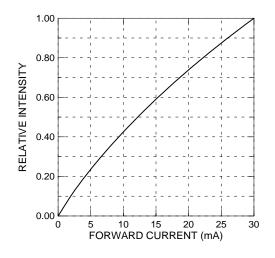
## Technical Data Sheet 5mm POWER LED 30

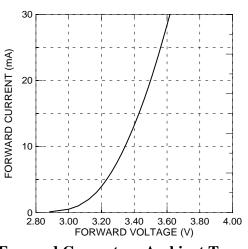
## 34-01/B4C-AKNB



**Typical Electro-Optical Characteristics Curves** 

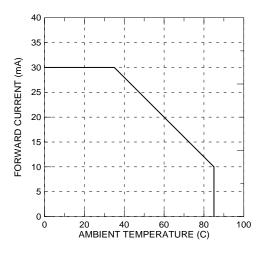
**Relative Intensity vs. Forward Current** 



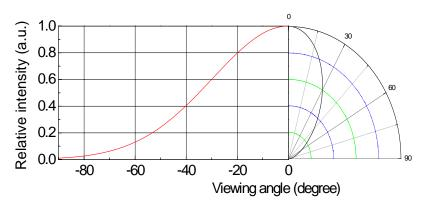


Forward Current vs. Forward Voltage

Forward Current vs. Ambient Temp.







Everlight Electronics Co., Ltd. Device number: DLE-303-017 http://www.everlight.com Established date: 04-29-2007 Rev. 1 Page: 4 of 7 Established by: Jim Lin

# Technical Data Sheet 5mm POWER LED 30

## 34-01/B4C-AKNB

### **Packing Quantity Specification**

- (1) 60 pcs/1 tube, 30 tubes/1 small inside box, 12 small inside boxes/1 outside box
- (2) 60 pcs/1 tube, 105 tubes/1 big inside box, 4 big inside boxes/1 outside box

### Label Form Specification

(1)Tube Label Form

 PART NO: 34-01/B4C-AKNB
 QTY: 60

 LOT NO:
 CAT:

(2)Box Label Form

EVERLIGHT	
CPN:	
P/N:	
	<b>  </b>         <sub>   RoHS</sub>
34-01/B4C-AKNB	
QTY:	CAT:
	HUE:
LOT NO :	REF:
MADE IN TAIWAN	N

PART NO: Everlgiht's Production Number QTY: Packing Quantity LOT NO: Lot Number CAT: Ranks of Forward Voltage, Dominant Wavelength and Total Flux CPN: Customer's Production Number P/N : Production Number HUE: Reference REF: Reference

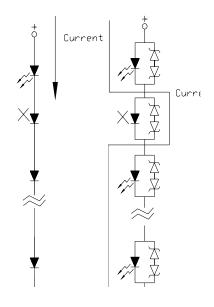
MADE IN TAIWAN: Production Place

## Technical Data Sheet 5mm POWER LED 30

## 34-01/B4C-AKNB

### Notes

- 1. Above specification may be changed without notice. EVERLIGHT will reserve authority on material change for above specification.
- 2. When using this product, please observe the absolute maximum ratings and the instructions for using outlined in these specification sheets. EVERLIGHT assumes no responsibility for any damage resulting from use of the product which does not comply with the absolute maximum ratings and the instructions included in these specification sheets.
- 3. These specification sheets include materials protected under copyright of EVERLIGHT corporation. Please don't reproduce or cause anyone to reproduce them without EVERLIGHT's consent.
- 4. Below the zener reference voltage Vz, all the current flows through LED and as the voltage rises to Vz, the zener diode "breakdown." If the voltage tries to rise above Vz current flows through the zener branch to keep the voltage at exactly Vz.
- 5. When the LED is connected using serial circuit, if either piece of LED is no light up but current can't flow through causing others to light down. In new design, the LED is parallel with zener diode. if either piece of LED is no light up but current can flow through causing others to light.



http://www.everlight.com Established date: 04-29-2007 Rev. 1Page: 6 of 7Established by: Jim Lin

# Technical Data Sheet 5mm POWER LED 30

## 34-01/B4C-AKNB

#### 6. Soldering Condition

Careful attention should be paid during soldering. When soldering, leave more then 3mm from solder joint to case, and soldering beyond the base of the tie bar is recommended.

Avoiding applying any stress to the lead frame while the LEDs are at high temperature particularly when soldering.

#### Recommended soldering conditions:

Hand Soldering		DIP Soldering		
Temp. at tip of iron	400°C Max. (30W Max.)	Preheat temp.	100°C Max. (60 sec Max.)	
Soldering time	3 sec Max.	Bath temp.	265 Max.	
Distance	3mm Min.(From solder joint	Bath time.	5 sec Max.	
	to case)			
		Distance	3mm Min.	

**EVERLIGHT ELECTRONICS CO., LTD.** Office: No 25, Lane 76, Sec 3, Chung Yang Rd, Tucheng, Taipei 236, Taiwan, R.O.C *Tel:* 886-2-2267-2000, 2267-9936 *Fax:* 886-2267-6244, 2267-6189, 2267-6306 *http:*\\www.everlight.com

Rev. 1

Everlight Electronics Co., Ltd. Device number: DLE-303-017 http://www.everlight.com Established date: 04-29-2007 Page: 7 of 7

Established by: Jim Lin