







## Features

- · Constant Voltage + Constant Current mode output
- MEAN WELL patented circular metal housing with class I design(Patent No.: CN201220314551)
- · Built-in active PFC function
- IP67 / IP65 rating for indoor or outdoor installations
- Function options: output adjustable via potentiometer;
   3 in 1 dimming; DALI
- Typical lifetime>50000 hours
- 5 years warranty

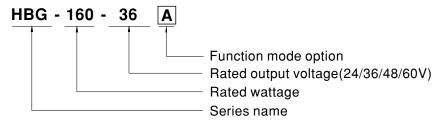
# Applications

- · LED bay lighting
- · LED stage lighting
- · LED spot lighting
- Type "HL" for use in Class I, Division 2 hazardous (Classified) location.

# Description

HBG-160 series is a 160W AC/DC LED driver featuring the circular shape design. It operates from  $90{\sim}305$ VAC and offers the dual modes constant voltage and constant current output models with different rated voltage between 24Vand 60V. Thanks to the high efficiency up to 93.5%, with the fanless design, the entire series is able to operate for  $-40\,^{\circ}\text{C} \sim +85\,^{\circ}\text{C}$  case temperature under free air convection. The design of metal housing and IP67/IP65 ingress protection level allows this series to fit both indoor and outdoor applications. HBG-160 is equipped with various function options, such as dimming methodologies, so as to provide the optimal design flexibility for LED lighting system.

# **■** Model Encoding



Type	IP Level	Function	Note
Blank	IP67	lo fixed.	In Stock
Α	IP65	Io adjustable through built-in potentiometer.	In Stock
В	IP67	3 in 1 dimming function (1~10Vdc, 10V PWM signal and resistance)	In Stock
AB	IP65	lo adjustable through built-in potentiometer with 3 in 1 dimming function	In Stock
DA	IP67	DALI control technology.	In Stock



# 160W Constant Voltage + Constant Current LED Driver

# HBG-160 series

### **SPECIFICATION**

MODEL		HBG-160-24	HBG-160-36	HBG-160-48	HBG-160-60	
	DC VOLTAGE	24V	36V	48V	60V	
-	CONSTANT CURRENT REGION Note.2	14.4 ~ 24V	21.6 ~ 36V	28.8 ~ 48V	36 ~ 60V	
	RATED CURRENT	6.5A	4.4A	3.3A	2.6A	
ОИТРИТ	RATED POWER	156W	158.4W	158.4W	156W	
	RIPPLE & NOISE (max.) Note.3	200mVp-p	300mVp-p	300mVp-p	300mVp-p	
	, ,	Adjustable for A/AB-Type (via	built-in potentiometer)			
	CURRENT ADJ. RANGE	3.9 ~ 6.5A	2.6 ~ 4.4A	1.98 ~ 3.3A	1.6 ~ 2.6A	
	VOLTAGE TOLERANCE Note.4	±2.0%				
	LINE REGULATION	±0.5%				
	LOAD REGULATION	±1.0%				
	SETUP, RISE TIME Note.6	2500ms, 200ms / 115VAC 500ms, 200ms / 230VAC				
	HOLD UP TIME (Typ.)	12ms /115VAC, 230VAC				
INPUT	VOLTAGE BANGE	90 ~ 305VAC 127 ~ 431VDC				
	VOLTAGE RANGE Note.5	(Please refer to "STATIC CHARACTERISTIC" section)				
	FREQUENCY RANGE	47 ~ 63Hz				
		PF>0.98/115VAC, PF>0.95/230VAC, PF>0.92/277VAC@full load				
	POWER FACTOR	(Please refer to "POWER FACTOR (PF) CHARACTERISTIC" section)				
		THD<20%(@load≧60%/115VC,230VAC; @load≧75%/277VAC)				
	TOTAL HARMONIC DISTORTION	(Please refer to "TOTAL HARMONIC DISTORTION(THD)" section)				
	EFFICIENCY (Typ.) Note.7	92%	92%	93%	93.5%	
	AC CURRENT (Typ.)	1.7A / 115VAC 0.78A / 23	L	0070	1 22.2.1	
	INRUSH CURRENT (Typ.)	COLD START 65A(twidth=550µs measured at 50% Ipeak) at 230VAC; Per NEMA 410				
	MAX. No. of PSUs on 16A					
	CIRCUIT BREAKER	4 units (circuit breaker of type B) / 7 units (circuit breaker of type C) at 230VAC				
	LEAKAGE CURRENT	<0.75mA/277VAC				
		95 ~ 108%				
	OVER CURRENT	Constant current limiting, recovers automatically after fault condition is removed				
	SHORT CIRCUIT	Hiccup mode, recovers automatically after fault condition is removed				
		28 ~ 34V	41 ~ 47V	54 ~ 62V	65 ~ 75V	
	OVER VOLTAGE	Shut down o/p voltage with aut	to-recovery or re-power on to	recovery		
	OVER TEMPERATURE	Shut down o/p voltage, recovers automatically after temperature goes down				
	WORKING TEMP.	Tcase=-40 ~ +85°C (Please refer to "OUTPUT LOAD vs TEMPERATURE" section)				
	MAX. CASE TEMP.	Tcase=+85°C				
	WORKING HUMIDITY	20 ~ 95% RH non-condensing				
	STORAGE TEMP., HUMIDITY	-40 ~ +80°C, 10 ~ 95% RH				
	TEMP. COEFFICIENT	±0.03%/°C (0 ~ 50°C)				
	VIBRATION	10 ~ 500Hz, 5G 12min./1cycle	period for 72min, each alor	ng X. Y. Z axes		
SAFETY & EMC		UL8750(type"HL"), CSA C22.2 No.250.13-12, TUV EN61347-1, EN61347-2-13; BIS IS15885(for 36A, 48A, 48B, 60A, 60DA only),				
	SAFETY STANDARDS	EAC TP TC 004, GB19510.1,GB19510.14, IP65 or IP67 approved, design refer to TUV EN60950				
	DALI STANDARDS	Compliance to IEC62386-101, 102, 207 for DA-Type only				
	WITHSTAND VOLTAGE	I/P-O/P:3.75KVAC I/P-FG:2KVAC O/P-FG:0.5KVAC				
	ISOLATION RESISTANCE	I/P-O/P, I/P-FG, O/P-FG:100I	M Ohms / 500VDC / 25°C / 70	0% RH		
	EMC EMISSION	Compliance to EN55015, EN61000-3-2 Class C (@load ≧ 60%) ; EN61000-3-3, GB17743 and GB17625.1,EAC TP TC 020				
	EMC IMMUNITY	Compliance to EN61000-4-2,3,4,5,6,8,11, EN61547,light industry level (surge immunity:Line-Earth:4KV,Line-Line:2KV), EAC TP TC 02				
	MTBF	783.1K hrs min. Telcordia SR-332 (Bellcore); 252.3Khrs min. MIL-HDBK-217F (25°C)				
OTHERS	DIMENSION	φ 151.68mm *66.5mm (D * H)				
- F	PACKING	1.53Kg; 8pcs/13.8Kg/1.61CUF	T			

- 3. Ripple & noise are measured at 20MHz of bandwidth by using a 12" twisted pair-wire terminated with a 0.1uf & 47uf parallel capacitor.
- 4. Tolerance : includes set up tolerance, line regulation and load regulation.
- 5. De-rating may be needed under low input voltages. Please refer to "STATIC CHARACTERISTIC" sections for details.

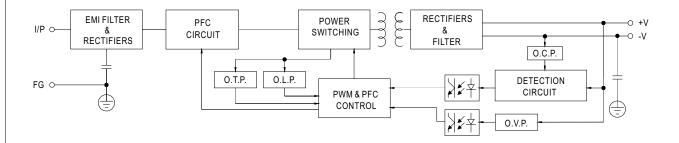
  6. Length of set up time is measured at cold first start. Turning ON/OFF the driver may lead to increase of the set up time.
- 7. The DA type power supply is less efficient than the typical efficiency in specification by 1%.
- 8. The driver is considered as a component that will be operated in combination with final equipment. Since EMC performance will be affected by the complete installation, the final equipment manufacturers must re-qualify EMC Directive on the complete installation again.

  9. To fulfill requirements of the latest ErP regulation for lighting fixtures, this LED driver can only be used behind a switch without permanently
- connected to the mains.
- 10. This series meets the typical life expectancy of >50,000 hours of operation when Tcase, particularly (c) point (or TMP, per DLC), is about 70°C or less.
- 11. Please refer to the warranty statement on MEAN WELL's website at http://www.meanwell.com
- 12. The ambient temperature derating of 3.5°C/1000m with fanless models and of 5°C/1000m with fan models for operating altitude higher than 2000m(6500ft).
- 13. For any application note and IP water proof function installation caution, please refer our user manual before using. https://www.meanwell.com/Upload/PDF/LED\_EN.pdf



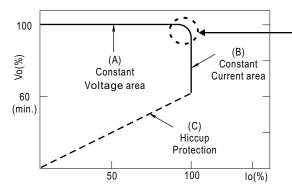
# ■ BLOCK DIAGRAM

fosc: 100KHz



# ■ DRIVING METHODS OF LED MODULE

X This series is able to work in either Constant Current mode (a direct drive way) or Constant Voltage mode (usually through additional DC/DC driver) to drive the LEDs.



Typical output current normalized by rated current (%)

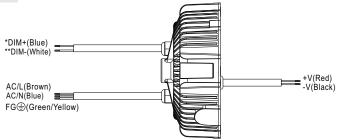
In the constant current region, the highest voltage at the output of the driver depends on the configuration of the end systems.

Should there be any compatibility issues, please contact MEAN WELL.



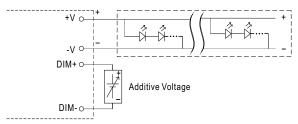
# ■ DIMMING OPERATION

- \* DIM+ for B/AB-Type DA+ for DA-Type
- \* \*DIM- for B/AB-Type DA- for DA-Type



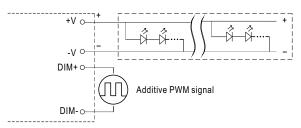
## **※** 3 in 1 dimming function (for B/AB-Type)

- Output constant current level can be adjusted by applying one of the three methodologies between DIM+ and DIM-:
   1 ~ 10VDC, or 10V PWM signal or resistance.
- Direct connecting to LEDs is suggested. It is not suitable to be used with additional drivers.
- Dimming source current from power supply:  $100\mu A$  (typ.)
- O Applying additive 1 ~ 10VDC



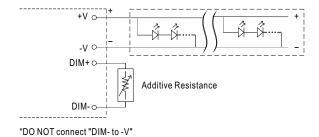
"DO NOT connect "DIM- to -V"

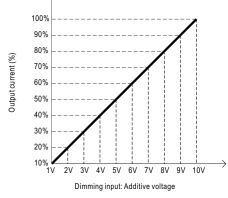
Applying additive 10V PWM signal (frequency range 100Hz ~ 3KHz):

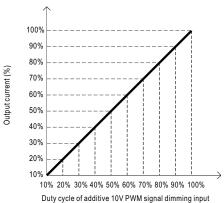


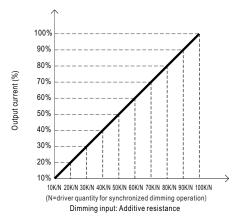
"DO NOT connect "DIM- to -V"

O Applying additive resistance:

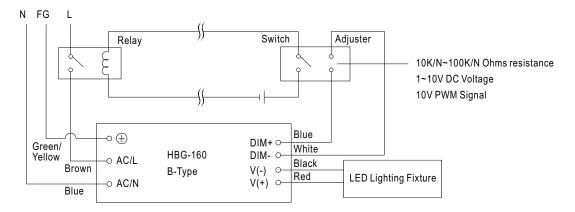








Note: In the case of turning the lighting fixture down to 0% brightness, please refer to the configuration as follow, or please contact MEAN WELL for other options.

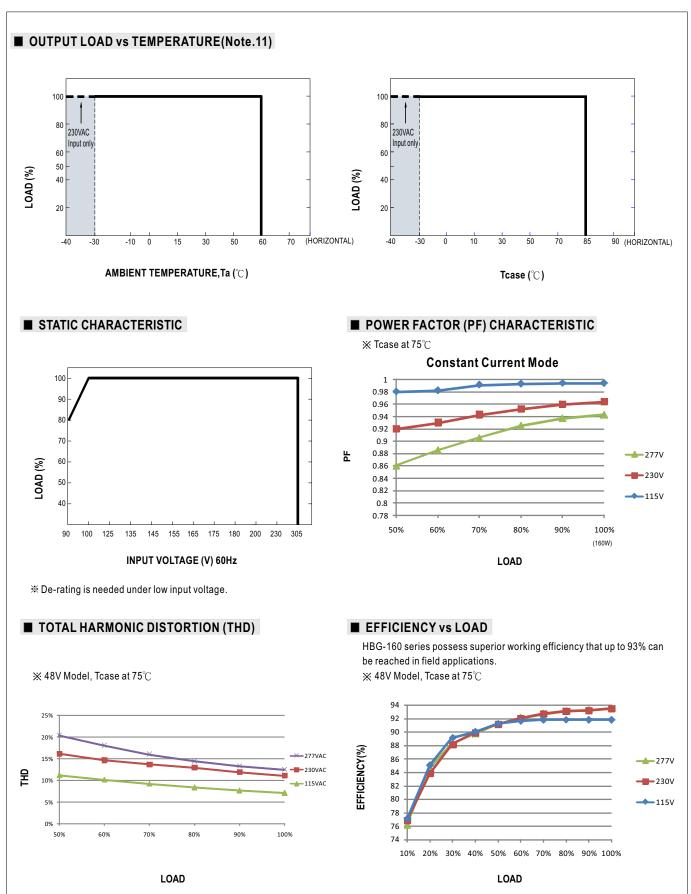


Using a switch and relay can turn ON/OFF the lighting fixture.

## ※ DALI Interface (primary side; for DA-Type)

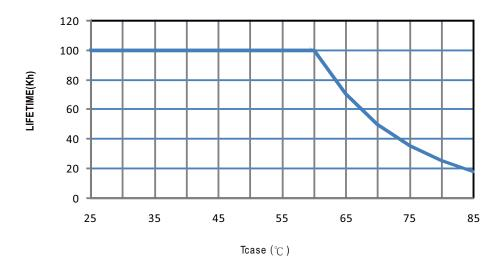
- · Apply DALI signal between DA+ and DA-.
- · DALI protocol comprises 16 groups and 64 addresses.
- First step is fixed at 8% of output.





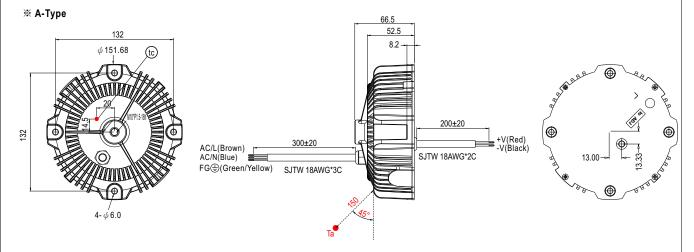


# ■ LIFE TIME

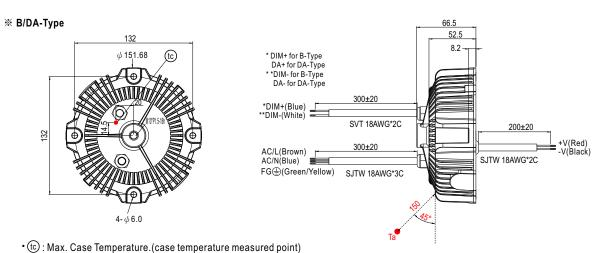


# ■ MECHANICAL SPECIFICATION \*\*Blank-Type \*\*Blank-Type \*\*AC/I\_(Brown) \*\*AC/I\_(Brown) \*\*AC/I\_(Brown) \*\*AC/I\_(Brown) \*\*AC/I\_(Brown) \*\*AC/I\_(Brown) \*\*SJTW 18AWG\*3C \*\*(©): Max. Case Temperature.(case temperature measured point) \*\*Ta: Ambient Temperature measured point

ra. Ambient remperature measured point



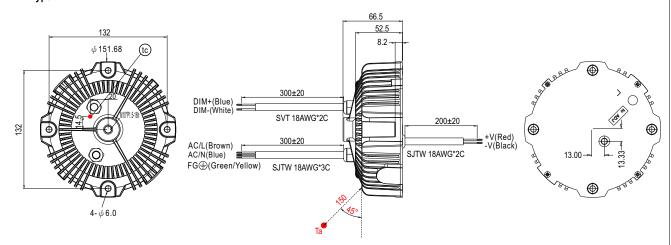
- ullet (case temperature measured point)
- Ta: Ambient Temperature measured point



Ta: Ambient Temperature measured point



## **※** AB-Type



- (to): Max. Case Temperature.(case temperature measured point)
- Ta: Ambient Temperature measured point

# ■ INSTALLATIONS



### Caution

- Please inspect the appearance of the driver if the package is damaged. There should not be any cracks.
- · Please do not drop or bump the driver.
- · All screws including the suspension screw should be paired with a spring washer and locked tight.
- The entire luminaire, including the driver, should be limited to 10Kg or less.
- The luminaire should be cautiously protected from damage due to shock throughout packaging and transportation.
- Please thoroughly follow the preceding cautionary notes to prevent the luminaire from falling, leading to injuries.