Proximity Inductive Sensors Increased Operating Distance, Nickel-Plated Brass Housing - Types ICB, M18





- · Sensing distance: 12 to 20 mm
- Quasi-flush or non-flush mountable
- Short or long body versions
- Rated operational voltage (U_b): 10 36 VDC
- Output: DC 200 mA, NPN or PNP
- Normally open or Normally closed
- LED indication for output ON, short-circuit and
- Protection: reverse polarity, short circuit, transients
- Cable or M12 plug versions
- According to IEC 60947-5-2
- Setup indicator
- Laser engraved on front cap, permanently legible
- **CSA** certified for Hazardous Locations



Product Description

A family of inductive proximity switches in industrial standard nickel-plated brass housings. They are able to handle applications where very long operating distance is requested.

Output is open collector NPN or PNP transistors. Less machine downtime thanks to lower risk of mechanical damage.

Ordering Key	ICB18S30F12NOM1
Type	
Housing style	
Housing material	
Housing size	
Housing length ———	
Thread length	
Detection principle —	
Sensing distance	
^ · · · ·	
Output configuration —	
Connection	

Type Selection

Connec- tion	Body style	Rated operating distance S _n	Ordering no. NPN, Normally open	Ordering no. PNP, Normally open	Ordering no. NPN, Normally closed	Ordering no. PNP, Normally closed
Cable	Short	12 mm ¹⁾	ICB18S30F12N0	ICB18S30F12P0	ICB18S30F12NC	ICB18S30F12PC
Cable	Short	20 mm 2)	ICB18S30N20N0	ICB18S30N20P0	ICB18S30N20NC	ICB18S30N20PC
Plug	Short	12 mm 1)	ICB18S30F12N0M1	ICB18S30F12P0M1	ICB18S30F12NCM1	ICB18S30F12PCM1
Plug	Short	20 mm 2)	ICB18S30N20N0M1	ICB18S30N20P0M1	ICB18S30N20NCM1	ICB18S30N20PCM1
Cable	Long	12 mm 1)	ICB18L50F12N0	ICB18L50F12P0	ICB18L50F12NC	ICB18L50F12PC
Cable	Long	20 mm 2)	ICB18L50N20N0	ICB18L50N20P0	ICB18L50N20NC	ICB18L50N20PC
Plug	Long	12 mm 1)	ICB18L50F12N0M1	ICB18L50F12P0M1	ICB18L50F12NCM1	ICB18L50F12PCM1
Plug	Long	20mm ²⁾	ICB18L50N20N0M1	ICB18L50N20P0M1	ICB18L50N20NCM1	ICB18L50N20PCM1

¹⁾ For quasi-flush mounting in metal

Specifications

Rated operational voltage (U _b)	10 to 36 VDC (ripple incl.)	Indication
Ripple	≤ 10%	NO version
Output current (I _e)	≤ 200 mA @ 50°C (≤ 150 mA @ 50-70°C)	NC version
OFF-state current (I _r)	≤ 50 µA	overload
No load supply current (I _o)	≤ 15 mA	Assured o
Voltage drop (U₀)	Max. 2.5 VDC @ 200 mA	Effective of
Protection	Reverse polarity, short-circuit, transients	distance (
	·	Usable op
Voltage transient	1 kV/0.5 J	Repeat ac
Power ON delay (t _v)	≤ 20 ms	Differentia
Operating frequency (f)	≤ 1500 Hz	(Hysteresis

Indication for output ON NO version NC version	Activated LED, yellow Target present Target not present
Indication for short circuit/ overload	LED blinking (f = 2 Hz)
Assured operating sensing distance (S _a)	$0 \leq S_a \leq 0.81 \ x \ S_n$
Effective operating distance (S _r)	$0.9 \times S_n \le S_r \le 1.1 \times S_n$
Usable operating distance (S _u)	$0.9 \text{ x } S_r \le S_u \le 1.1 \text{ x } S_r$
Repeat accuracy (R)	≤ 10%
Differential travel (H) (Hysteresis)	1 to 20% of sensing dist.

²⁾ For non-flush mounting in metal

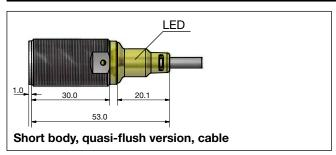


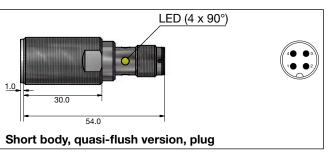
Specifications (cont.)

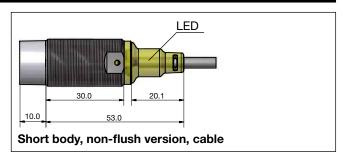
Ambient temperature		Approvals
Operating	-25° to +70°C (-13° to +158°F)	
Storage	-30° to +80°C (-22° to +176°F)	
Shock and vibration	IEC 60947-5-2/7.4	
Housing material		Note: The ter
Body	Nickel-plated brass	(versionM
Front	Grey thermoplastic polyester	evaluated. Th
Connection		the terminal
Cable	Ø4.1 x 2 m, 3 x 0.25 mm ² ,	be determine
	grey PVC, oil proof	application.
Plug	M12 x 1	
Degree of protection	IP 67	
Weight (cable/nuts included)		
Cable	Max. 150 g	
Plug	Max. 80 g	EMC protos
Dimensions	See diagrams below	EMC protec IEC 61000-
Tightening torque		120 0 1000
Distance from sensing face		IEC 61000-
from 0 mm to 9 mm	15 Nm	IEC 61000-
> 9 mm	25 Nm	IEC 61000-
Setup function		IEC 61000-
NO version		MTTF _d
LED flashing (f=0.67 Hz)	$0.8 S_n < S_r \le S_n$	
LED lights continuously	$0 \leq S_r \leq 0.8 \ S_n \ (^*)$	
NC version		
LED flashing (f=0.67 Hz)	$0.8 S_n < S_r \le S_n$	
LED OFF	$0 \le S_r \le 0.8 \ S_n \ (*)$	
	(*): safer installation	

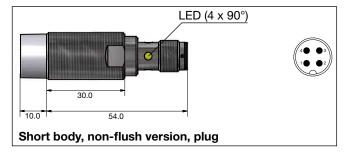
Approvals	c UL us	(UL508)
Note: The termina (versionM1) was evaluated. The suithe terminal connected be determined in tapplication.	s not itability of ector should	As Process Control Equipment for Hazardous Locations Class I, Division 2, Groups A, B, C and D T5 up to 150mA, T4A for a load current > 150mA and up to 200 mA, Enclosure Type 4. Ambient temperature Ta: -25° to +60°C
		CCC is not required for products with a maximum operating voltage of ≤ 36 V
EMC protection		According to IEC 60947-5-2
IEC 61000-4-2 (E	ESD)	8 KV air discharge, 4 KV contact discharge
IEC 61000-4-3		3 V/m
IEC 61000-4-4		2 kV
IEC 61000-4-6		3 V
IEC 61000-4-8		30 A/m
MTTF _d		850 years @ 50°C (122°F)

Dimensions (mm)



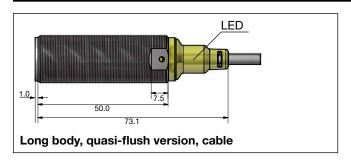


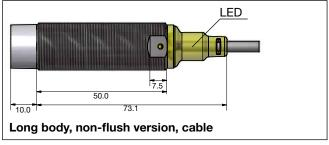


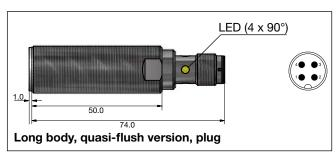


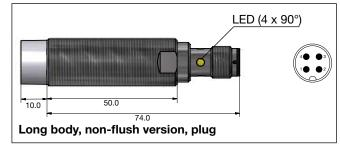


Dimensions (mm) (cont.)







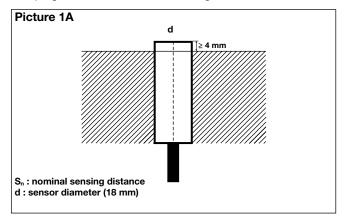


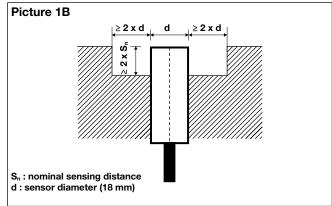
Installation

Quasi-flush mountable proximity switches, when installed in damping material, must be according to Picture 1A.

Non-flush mountable proximity switches, when installed in damping material, must be according to Picture 1B.

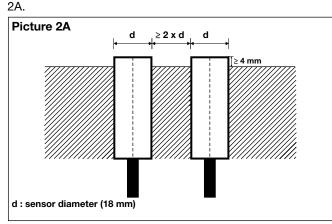
Picture 1B

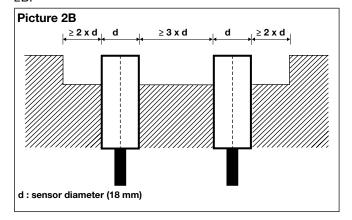




Quasi-flush mountable proximity switches, when installed together in damping material, must be according to Picture

Non-flush mountable proximity switches, when installed together in damping material, must be according to Picture 2B.

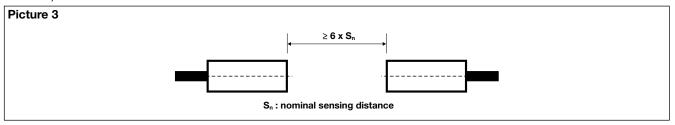




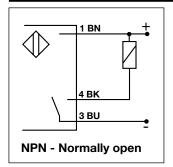


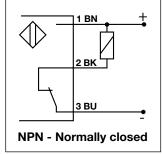
Installation

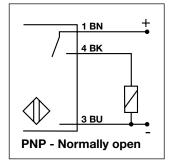
For sensors installed opposite each other, a minimum space of $6 \times S_n$ (the nominal sensing distance) must be observed (See Picture 3).

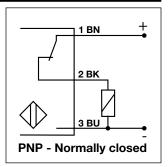


Wiring Diagram





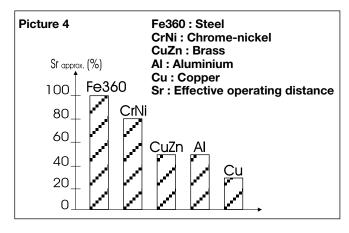




Reduction Factors

The rated operating distance is reduced by the use of metals and alloys other than Fe360.

The most important reduction factors for inductive proximity sensors are shown in Picture 4.



Accessories for Plug Versions

3-wire angled connector, 2 m cable	CONM13NF-A2
3-wire angled connector, 5 m cable	CONM13NF-A5
3-wire angled connector, 10 m cable	CONM13NF-A10
3-wire straight connector, 2 m cable	CONM13NF-S2
3-wire straight connector, 5 m cable	CONM13NF-S5
For any additional information or different options, please refer to the "General Accessories" datasheets.	

Delivery Contents

- Inductive proximity switch ICB.
- 2 nuts NPB
- 2 washers
- Packaging: plastic bag