## Workplace-system luminaire Tameto - SAHQ 66 RD

## 112976000-00555631



light source

work equipment connected load Power consumption luminous flux luminous efficacy colour temperature color rendering index (CRI) glare control System of protection class of protection technology operation luminaire body weight (net) mains lead

Fastening special features

Waldmann W

ENGINEER OF LIGHT.

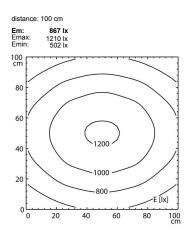
LED Energy efficiency category A/A+/A++ electronic ballast 220-240 V; 50/60 Hz approx. 26 W approx. 2150 lm approx. 82 lm/W neutral white, approx. 4000 K >= 80 conical prismatic screen IP20 L continuously dimmable rocker switch aluminium/plastic, anodised, aluminium coloured anodised approx. 4.3 kg approx. 0,3 m; connection box, built-in plug **GST 18i3S** screw down lash through-wired

# CE

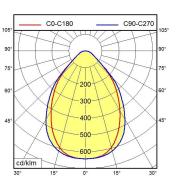



GST 18i3S

### illuminance



#### luminous intensity





Errors and technical changes excepted. Images can vary from original. Photometric and electrical data may vary due to component tolerances.